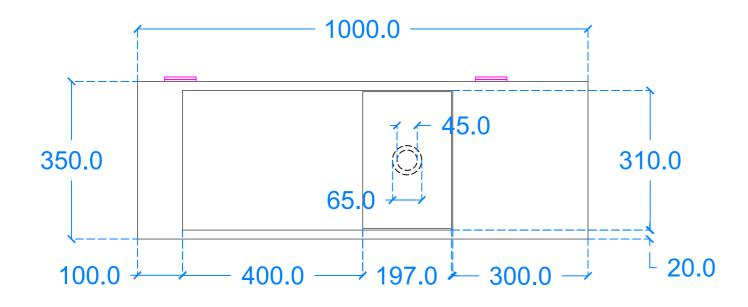
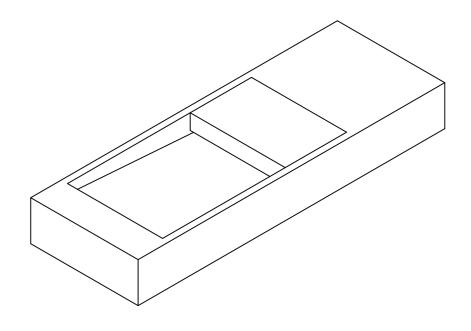
Plan View

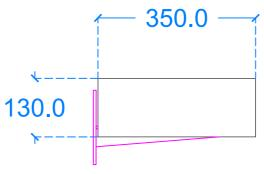
Flor B3 LHS

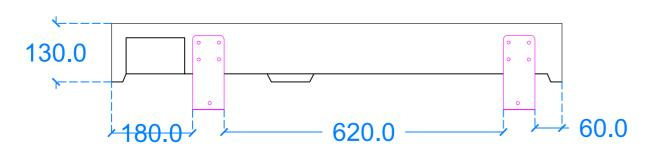




Back View

Underside View





Section A-A

Basin Description

Basin Code F.B3.L

20mm walls

Weight

L1000 x W350 x H130 mm

Scale

N/A

Drawn by

GR

General notes

Kast work to tolerances of +/-5mm, Joints 3-5mm, vertical

deflection 3mm per linear meter. It is the responsibility of the recipient (client) to check all dimensions are correct and confirm this prior to

manufacture. Kast will manufacture only from these drawings on receipt of client confirmation and takes no responsibility for incorrect dimensions and measurements not reported. This drawing is to be viewed in conjunction with all other

consultants drawings. All dimensions should be checked and any discrepancies notified to Kast prior to proceeding with works. Any discrepancies found between this drawing and other documents should be referred immediately to Kast. The

author takes no responsibility for any dimensions obtained by scaling from this drawing.

contract documentation specifications, and all





Kast Concrete Basins Ltd

2 - 4 Meden Court Boughton Industrial Est Nottingham NG22 9YU

+44 (0)1623 709249 info@kastconcretebasins.com www.kastconcretebasins.com

