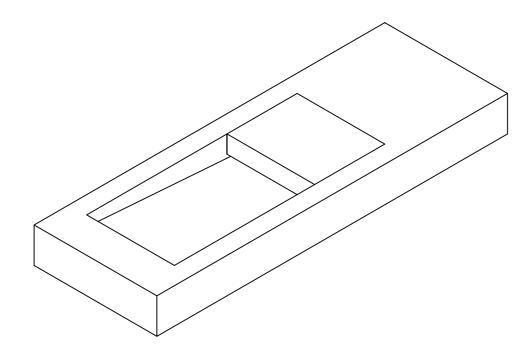
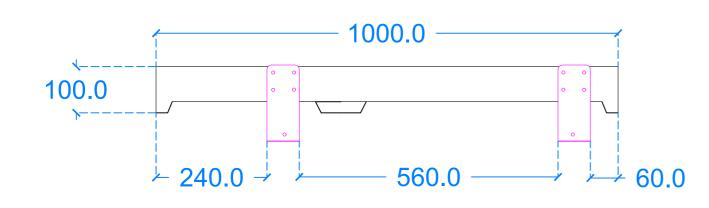
Plan View

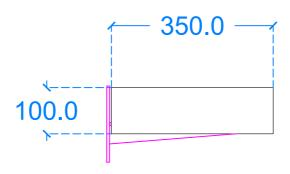
1000.0 45.0 -350.0 250.0 65.0 <u>_5</u>0.0 100.0 400.0

Flor B5 LHS

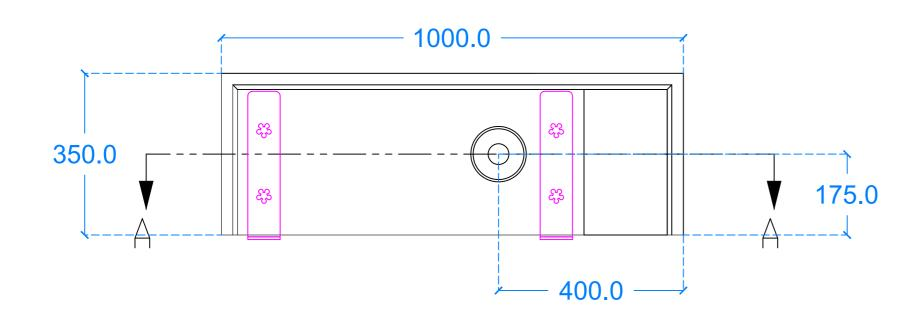


Back View

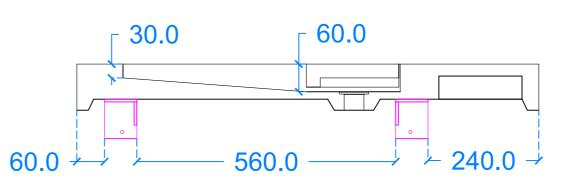




Underside View



Section A-A



General notes

Kast work to tolerances of +/-5mm, Joints 3-5mm, vertical deflection 3mm per linear meter. It is the responsibility of the recipient (client) to check all dimensions are correct and confirm this prior to manufacture. Kast will manufacture only from these drawings on receipt of client confirmation and takes no responsibility for incorrect dimensions and measurements not reported. This drawing is to be viewed in conjunction with all other contract documentation specifications, and all consultants drawings. All dimensions should be checked and any discrepancies notified to Kast prior to proceeding with works. Any discrepancies found between this drawing and other documents should be referred immediately to Kast. The author takes no responsibility for any dimensions obtained by scaling from this drawing.

Basin Description L1000 x W350 x H100 mm 50mm walls

Weight	Scale	Drawn by
63kg	N/A	GR

Basin Code F.B5.L

Unless otherwise stated, dimensions are in mm



Kast Concrete Basins Ltd

2 - 4 Meden Court

Boughton Industrial Est Nottingham NG22 9YU

+44 (0)1623 709249

info@kastconcretebasins.com

www.kastconcretebasins.com