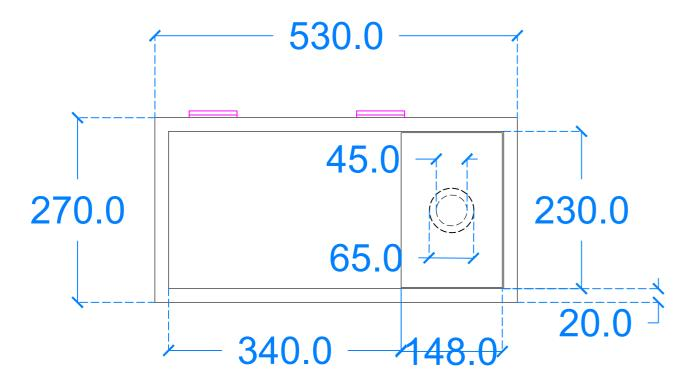
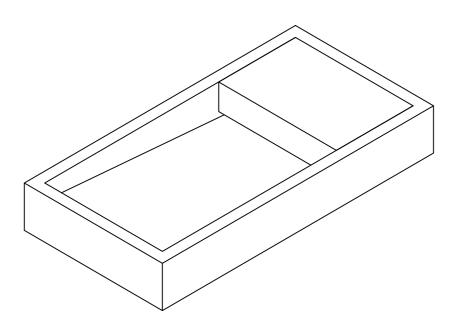
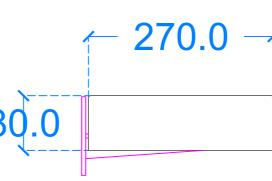
## Plan View

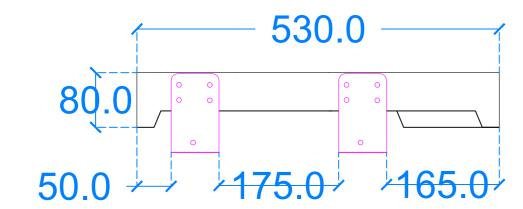
## Flor Mini A1 LHS





## **Back View**







**Basin Description** L530 x W270 x H80 mm

Basin Code FM.A1.L

20mm walls

Weight

24kg

Unless otherwise stated, dimensions are in mm

Scale

N/A

Drawn by

Kast work to tolerances +/-5mm, Joints 3-5mm, vertical

deflection 3mm per linear meter. It is the responsibility of the recipient (client) to check all dimensions are correct and confirm this prior to

manufacture. Kast will manufacture only from these drawings on receipt of client confirmation and takes no

dimensions and measurements not reported. This drawing is to be viewed in conjunction with all other

consultants drawings. All dimensions should be checked and any discrepancies notified to Kast prior to proceeding with works. Any discrepancies found between this drawing and other documents should be referred immediately to Kast. The author takes no responsibility for any dimensions obtained by scaling from this drawing.

documentation

responsibility

specifications, and

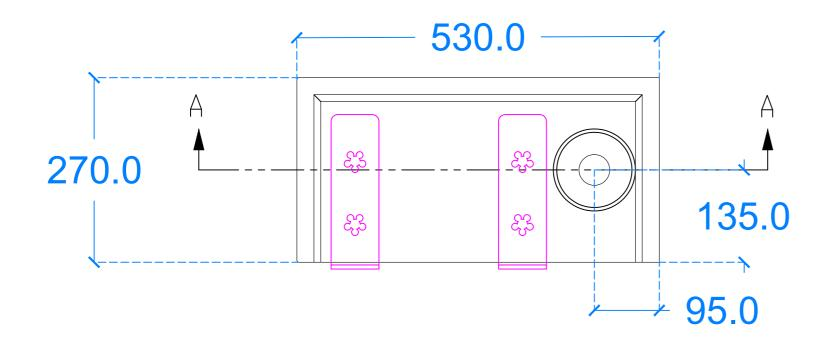
contract

Kast Concrete Basins Ltd

2 - 4 Meden Court

Boughton Industrial Est Nottingham NG22 9YU

+44 (0)1623 709249 info@kastconcretebasins.com www.kastconcretebasins.com



**Underside View** 

Side View

270.0

Section A-A

