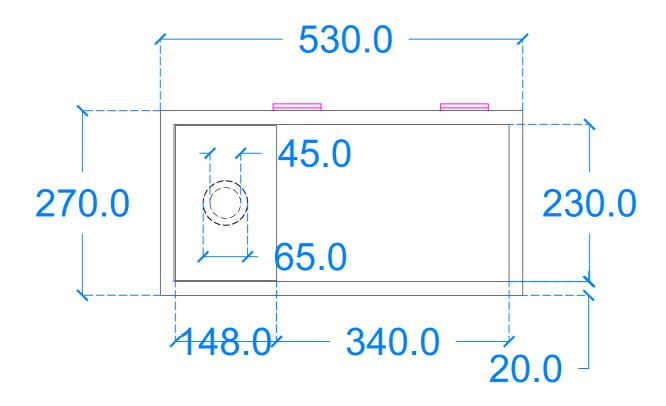
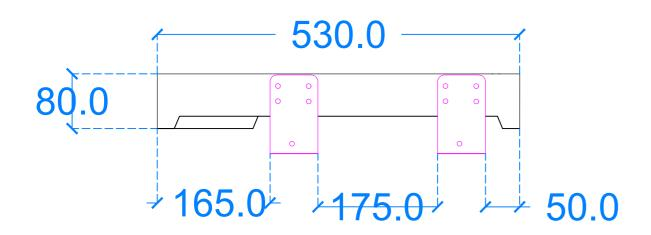
Plan View

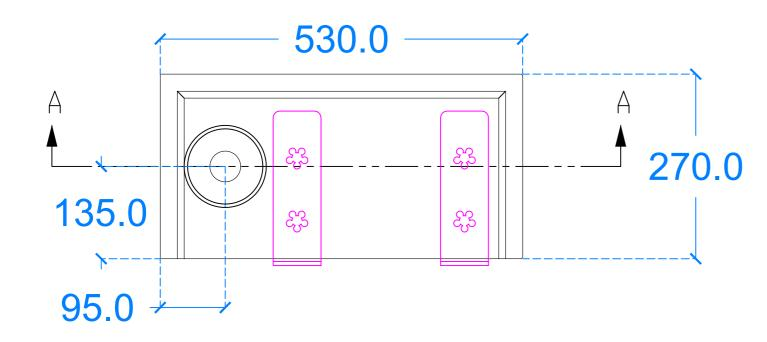
Flor Mini A1 RHS

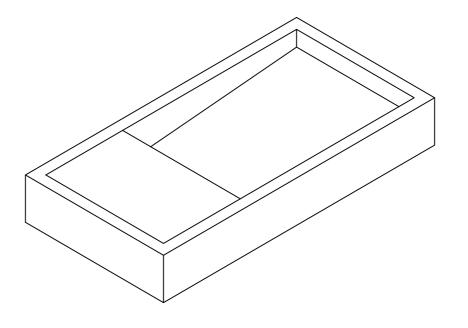


Back View

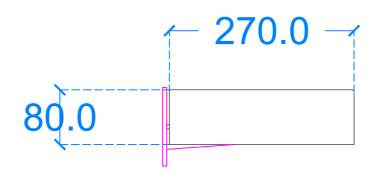


Underside View

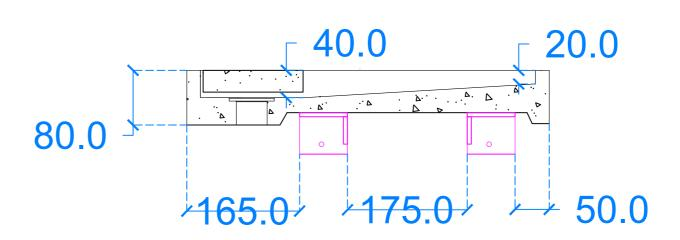




Side View



Section A-A



General notes

Kast work to tolerances +/-5mm, Joints 3-5mm, vertical déflection 3mm per linear meter. It (client) to check all dimensions are correct and confirm this prior to manufacture. Kast will manufacture only from these drawings on receipt of client confirmation and takes no responsibility dimensions and measurements not reported. This drawing is to be viewed in conjunction with all other contract documentation specifications, and consultants drawings. All dimensions should be checked and any discrepancies notified to Kast prior to proceeding with works. Any discrepancies found between this drawing and other documents should be referred immediately to Kast. The author takes no responsibility for any dimensions obtained by scaling from this drawing.

Basin Description L530 x W270 x H80 mm 20mm walls

Weight	Scale	Drawn by
24kg	N/A	GR

Basin Code FM.A1.R

Unless otherwise stated, dimensions are in mm



Kast Concrete Basins Ltd

2 — 4 Meden Court Boughton Industrial Est

Nottingham NG22 9YU

Tel +44 (0)1623 709249

Email info@kastconcretebasins.com
Web www.kastconcretebasins.com